Building 919 Patio Repair Resolution Worksheet

Date: September 18, 2024

Suggested Motion:

9 in the
tures."

Vote:

	In Favor	Opposed	Abstained	Absent
Scott Buchanan				
Dave Bush				
Caitlin Counihan				
Robin Davis				
Jeff Lisanick				
Amanda Mullan				
Scott Mulrooney				
Mike Rothenberg				
Jim Wicker				



September 10, 2024

Francisco Foschi, CMCA, AMS, PCAM General Manager Parkfairfax Condominium Unit Owners Association 33690 Gunston Road Alexandria, VA 22302

Re: Letter Summary for Building 919 Foundation Wall Assessment Parkfairfax Condominium 1656 – 1670 Fitzgerald Lane (Building 919) Alexandria, VA 22303 Walker Consultants Project #22-001530.00

Dear Mr. Foschi:

At the request of Parkfairfax Condominium, (the Condominium) Walker Consultants (Walker) performed a visual assessment of the visually and physically acceptable (Walker) portions of the foundation walls below Unit 1670 of Building 919 (the subject building). Walker was asked to perform this assessment due to reported differential movement of the patio (see Photo #4 in Appendix B) of Unit 1670 that is located at the rear elevation of the subject building.

Appendix A of this report contains a schematic plan that shows our findings from our survey work within the crawl space below Unit 1670 of the subject building. Appendix B of this report contains photo documentation of certain conditions observed during our field work.

Observations

On Thursday, June 13, 2024, Walker was on site at 1670 Fitzgerald Lane to observe the rear foundation wall from the crawl space.

From the ground level along the rear elevation, Walker observed that the downspout adjacent to the patio door entrance of Unit 1670 discharges below grade. Walker could not locate the discharge end of the below grade downspout line.

Upon entering the crawl space at the rear of Building 919, Walker observed sections/areas of the concrete foundation wall were previously cut out and filled with an infill material (CMU blocks) at three locations. At the rear elevation (Refer to Photo #1 in Appendix B) the CMU blocks are not adequate for the opening. There is also visible backfill from outside the building entering the opening in the foundation wall and into the crawl space. Along the side elevation, (Refer to Photos 2 and 3 in Appendix B) penetrations have been created for conduit and piping. The penetration shown in Photo #3 of Appendix B has been filled with miscellaneous materials.



Conclusions and Recommendations

Based on our observations from our June 13, 2024, site visit as well as our historical understanding regarding soil that the patios and buildings are supported by, it is our opinion that:

- 1. The patio for Unit 1670 is experiencing differential movement due to moisture from the downspout being discharged into the ground at/adjacent to the patio.
- 2. The infills within the concrete foundation walls are inadequate to help support the loads from the soil acting on the foundation walls and are also allowing moisture to enter into the crawlspace. Since Walker could not locate the discharge end of the below grade downspout line, there is the possibility the downspout is providing a source of moisture that enters the crawlspace through the inadequate infills in addition to the moisture within the soil adjacent to the foundation walls.

Walker recommends the following conceptual recommendations:

- 1. Excavate along the rear and side elevations of Unit 1670 to expose the foundation walls and footings.
- 2. Perform concrete infill repairs at the three locations where the CMU was installed.
- 3. Install a steel lintel at the elevated repair location on the foundation wall along the side elevation of unit 1670.
- 4. Install a cementitious parge coating, cold-applied waterproofing, and drainage board with filter fabric.
- 5. Install a foundation drain to help drain water away from the existing foundations. The foundation drain should include provisions for cleaning the lines and future maintenance as well as venting.
- 6. Remove and replace the below grade drain lines for the downspouts.
- 7. Where possible, regrade the site adjacent to the elevations to promote positive slope away from the building. This may require removal of existing greenscape (trees, shrubs, and/or plants) that are located at/adjacent to the subject elevations.

In order to perform the repair work outlined above, the patio for Unit --- will have to be fully removed for the work to be performed. By removing the entire patio, the entire area of soil that the patio will bear on can be backfilled and compacted per Walker's construction documents.

Please note that prior to the Condominium requesting Walker prepare this summary letter, we were asked to prepare construction documents for the conceptual recommendations outlined above. Our construction documents (dated July 15, 2024) were forwarded to the Condominium, and it is our understanding that they have obtained pricing for their review for the proposed work.

This summary letter is not intended for construction purposes.



Please feel free to contact us if there are any questions or comments regarding the information presented in this summary letter.

Sincerely,

WALKER CONSULTANTS

Joseph W Willia TI

Joseph W. Wilcher III, PE Director – Building Envelope, Forensics & Restoration

Tum Mille

Steven Miller Restoration Engineer

Enclosures Limitations Appendix A: Schematic Foundation Plan Appendix B: Photographs



Limitations

This summary letter contains the professional opinions of Walker Consultants based on the conditions observed as of the date of our site visit and documents made available to us by Parkfairfax (Client). This summary letter is believed to be accurate within the limitations of the stated methods for obtaining information.

It should be noted that our recommendations are conceptual in nature and do not represent changes to the original design intent of the structure. As a result, this summary letter does not provide specific repair details or methods, construction contract documents, material specifications, or details to develop the construction cost from a contractor.


Based on the agreed scope of services, the assessment was based on certain assumptions made on the existing conditions. Some of these assumptions cannot be verified without expanding the scope of services or performing more invasive procedures on the structure. More detailed and invasive testing may be provided by Walker Consultants as an additional service upon written request from Client.

The recommended repair concepts outlined represents current generally accepted technology. This summary does not provide any kind of guarantee or warranty on our findings and recommendations. Our assessment was based on and limited to the agreed scope of work. We do not intend to suggest or imply that our observation has discovered or disclosed latent conditions or has considered all possible improvement or repair concepts.

A review of the facility for Building Code compliance and compliance with the Americans with Disabilities Act (ADA) requirements was not part of the scope of this project. However, it should be noted that whenever significant repair, rehabilitation or restoration is undertaken in an existing structure, ADA design requirements may become applicable if there are currently unmet ADA requirements.

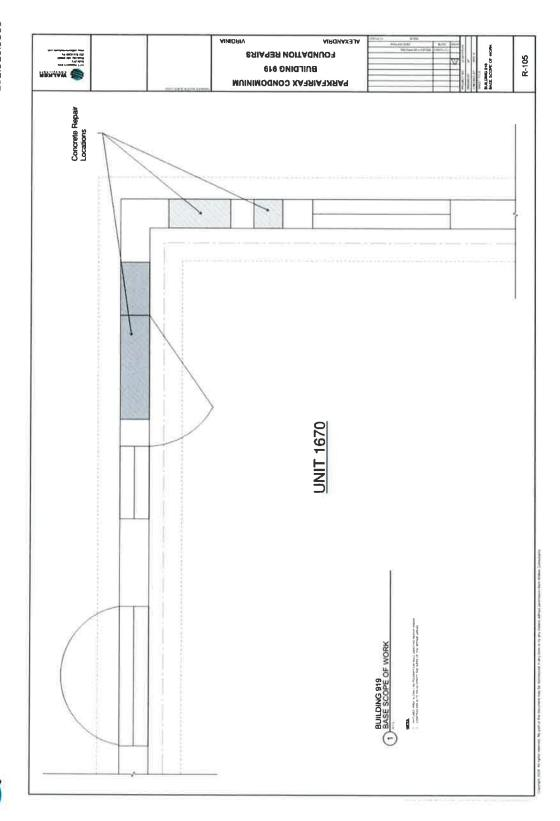
Similarly, we have not reviewed or evaluated the presence of, or the subsequent mitigation of, hazardous materials including, but not limited to, asbestos and PCB.

This summary letter was created for the use of Client and may not be assigned without written consent from Walker Consultants. Use of this report by others is at their own risk. Failure to make repairs recommended in this report in a timely manner using appropriate measures for safety of workers and persons using the facility could increase the risks to users of the facility. Client assumes all liability for personal injury and property damage caused by current conditions in the facility or by construction, means, methods and safety measures implemented during facility repairs. Client shall indemnify or hold Walker Consultants harmless from liability and expense including reasonable attorney's fees, incurred by Walker Consultants as a result of Client's failure to implement repairs or to conduct repairs in a safe and prudent manner.



WALKER CONSULTANTS

2277 Research Boulevard, Suite 275 Rockville, MD 20850 202.510.9366








Photo 1. Demolished foundation wall at the rear of Unit 1670's foundation wall.



Photo 2. CMU infill at the side elevation of Unit 1670.








Photo 3. Opening in the side elevation foundation wall.



Photo 4. Rear porch of Unit 1670 sinking towards the building.



BUILDING 919 FOUNDATION REPAIRS PARKFAIRFAX CONDOUMINIUM

1668 FITZGERALD LANE (BUILDING 919) ALEXANDRIA, VA 22302

WALKER CONSULTANTS PROJECT NO: 22-001570.00

DRAWING INDEX

COVER SHEET GENERAL NOTES R-000 R-001 PARTIAL FOUNDATION PLAN AND FOUNDATION REPAIRS R-500

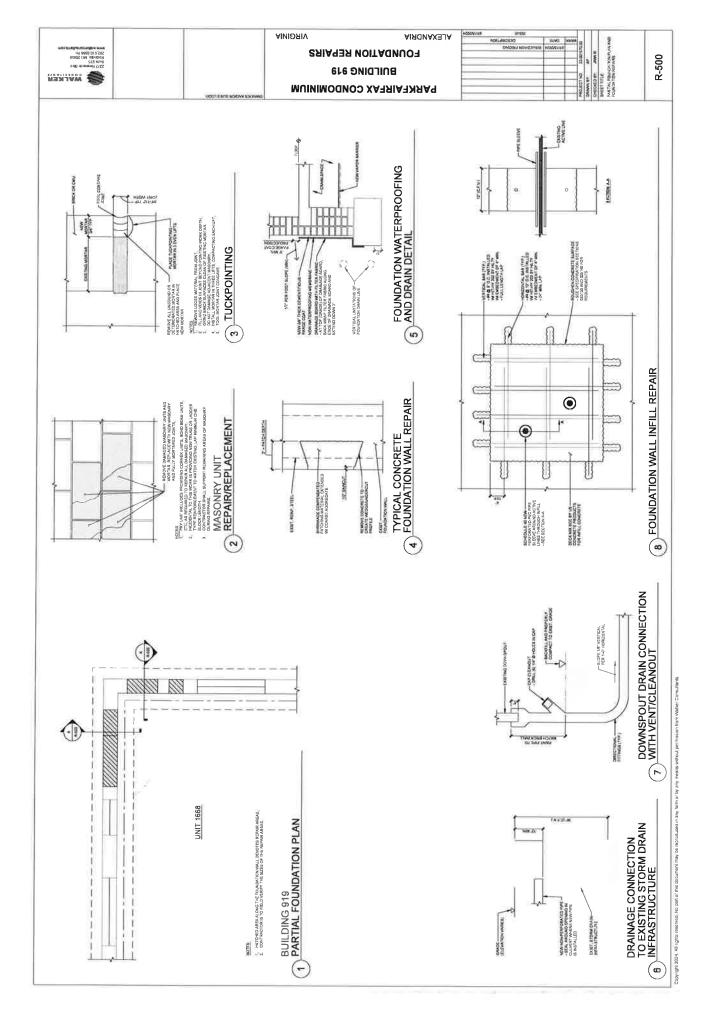
₩ ا 0

LOCATION MAP



www.walkerconsultants.com 2277 Research Blvd Suite 275 Rockville, MD 20850 202.510.9366 Ph

Copyright 2024 All rights reserved No part of this



a Keir	09 pA	0 3 8 rtrusses 605 CU 191 805 CU	707						0	02) E 8/1E 1	09/15	121005	∀IN	אוצפוו חש	รม	61	6 91	יסוא	חור	№∩о±		+ccost		(Lai Bola SMD	3mges 30 964 WD 4 00	2metz 162	25540	PROVIDEN NO INCOMPANY	GENERAL NOTES			R-001
ULERS (HKWK) D TESTING AGENCY	TH. TEMPERATURE, CLASS OF DAY, NOR LESS THAN	FOR EACH 5000 SQ. 5 THE FOLLOWING	CURED CYLINDERS JIREMENTS	DNS OF DNS OF		CIONS GRADE 60	DADANCE WITH THE RETE STRUCTURES	SLASS BLAP SLARL HAVE	S OF THE	NI RI	THIO	HALL CONFORM TO		STRUCTURAL IIGH-STRENGTH	D1.1 "STRUCTURAL	OLLOWING (E70XX).	SNUG TIGHT	STEEL EXPOSED TO														
CARLI UNTELLINKIT. COLAURA EL L'UNTARINA FILLARONNEL WILLEY REJUCERS (FYRWE) SKALLI AVRÉ & SULME DE «UNTELLE RETAIN THE SERVICES DE A QUALIÈRED TESTING AGE VOMERI ATTERER DYPENSE) SYALLI RETAIN THE SERVICES DE A QUALIÈRED TESTING AGE VOMERI ATTERER DYPENSES SYALLI RETAIN THE SERVICES DE A QUALIÈRED TESTING AGE	INCLUDE COMPRESSIVE STRENGT S FOR STRENGTH TESTS OF EACH E TAKEN NOT LESS THAN ONCE A D	UNICE THE MACHING DEMICY PARKS DE COMERCIE, MORI LESS THAN DAGE FOR EXCH 5008 EQ. (7) FOF SURFACE AREA OF SUASS OR WALLS, EAR SAMPLE SHALL MICUDE THE FOLLOWING - (2) TOAY LAB CLIFED CYLINDER REAKS. (2) SOA VLAB CLIFED CYLINDER REAKS. (2) SOA VLAB CLIFED CYLINDER REAKS.) SHALL DBTAIN ADDITIONAL FIELD SRK AND SHORING REMOVAL REQU	ALL STRUCTIONAL MENDERS RALL BE POURDED TO THAIR FULL DETAINS IN ONE OPENATION. CONTRACTOS SINLL PROVIDE ENANCETE WITH THEIR PROPOSED LOCATIONS OF CONSTRUCTION JOINTS FOR ENGINEER'S REVIEW AND ACCEPTANCE		CONCRETE REINFORCING SHALL CONFORM TO THE FOLLOWING DESIGNATIONS - DEFORMED BARS	FABRICATE AND FRONDE STANDARD SUPPORTING ACCESSORIES IN ACCORDANCE WITH ACI MANUAL OF STANDARD PRACTICE FOR DETALING REINFONCED CONCRETE STRUCT ACI 312	NG SHALL BE CONTINUOUS WITH C COKS, AND WALL INTERSECTIONS SUCH THAT THE CUSPLAR OF THE	CROSS-WIRES OF EACH ADJOINNS SHEET IS NOT LESS THAN THE SHALING OF THE CROSS-WIRES PLUG 2 IN UNO REFER TO TYPICAL DETAILS FOR ADDITTONAL DETAILING REQUIREMENTS	CONCRETE PROTECTION FOR REINFORCEMENT CONCRETE CAST AGNINETAND PERMANIENTLY EXPOSED TO EARTH CONCRETE EXPOSED TO EARTH NO. 6 AND LARGEN CONCRETE EXPOSED TO EARTH	TOP THIRD OF	STRUCTURAL STEEL RABICATION, ERECTION AND CONNECTION DESIGN SHALL CONFORM TO • MISC 5 SPECIFICATION FOR STRUCTURAL STEEL BUILDINGS.	2 THE FOLLOWING DESIGNATION	BOLTED COMPETIONS SHALL CONFORM TO THE REJEARCH COUNCIL ON STRUCTURAL COMPETIONS (RASC) TSPECENTION TO AN STRUCTURAL JOINTS USING HIGH-STREADTH BC DISE SHALL CONFORM TO THE POLLOWING DESCANTIONS.	 HILH STRENCTH BOLTS ASTW A22 MELLING WELLDRIG ELETRADES AND FLUXES SHALL CONFORM TO AND SULT "STRLUCTURA WELLING CODESTTERL", WELLDS SHALL BE INSTALLED BY WELDRIG GUALIFIED IN 	ACCORDANCE WITH WAR PROCEDURES FOR WELDER OUALIFICATION • ELECTRODES SHALL HAVE A MINIMUM TENSILE STRENGTH OF TO KSI (E70XX). BOLTED CONNECTIONS SHALL BE INSTALLED IN ACCORDANCE WITH THE FOLLOWING	LLINES PARLEPTAS NOTED, BOLTS SHALL BE BEARING TYPE AND INSTALLED SNUG TIOHT, L SHALL BE FINISHEDPPROTECTED AS FOLLOWS, UNO	 HOT DIPPED CALVANIZED IN ACCORDANCE TO ÁSTM A122 EXTERIOR STEEL EXPOSED TO WEATHER 						F								
CL TUCKEREN UNVELE CON HAVE A SLUMP DF 4 IN, TO 8 IN. BR (AT THEIR EXPENSE) SHALL RET	DVIDE LESTING OF CONCRETE TO P AND AIR ENTRAINMENT, SAMPLE RETE PLACED EACH DAY SHALL BE	THEN PALTI THE CURLET AND S OF C SURFACE AREA OF SLABS OR WAL (2) T DAY LAB CURED SYLINDER BR (2) 28 DAY LAB CURED SYLINDER B (2) 56 DAY LAB CURED SYLINDER B	CONTRACTOR (AT THEIR EXPENSE AS NECESSARY TO MEET FORMWC	TRUCTURAL MEMBERS SHALL BE P RACTOR SHALL PROVIDE ENGINEE TRUCTION JOINTS FOR ENGINEER!	REINFORCEMENT ATEEL	RÉTÉ REINFORCING SHALL CONFO DEFORMED BARS	CATE AND PROVIDE STANDARD SU ANUAL OF STANDARD PRACTICE FC 5.	66 NOTED OTH ERWISE, REINFORCI ES, HODKS SHALL BE STANDARD H ER/ JAARS I AP WHI D WIRE MESH	S-WIRES OF EACH ADJOINING SHEE S-WIRES PLUS 2 IN UNO REFER T REMENTS	RETE PROTECTION FOR REINFORC CONCRETE CAST AGAINST AND PEI CONCRETE EXPOSED TO EANTH CONCRETE EXPOSED TO EANTH CONCLARGER	LARS ON GRADE	TURAL STEEL FABRICATION, EREC AISCIS "SPECIFICATION FOR STRUC	STRUCTURAL STEEL SHALL CONFORM TO THE FOLLOWING DESIGNATION ANGLES AND PLATES AND PLATES	CONVECTIONS SHALL CONFORM ECTIONS' (RCSC) "SPECIFICATION F BOLTS SHALL CONFORM TO THE	HIDH STRENGTH BOLTS NU WELDING ELECTRODES AND F NG CODE-STEEL, WELDS SHALL B	ADANCE WITH AWS PROCEDURES I LECTRODES SHALL HAVE A MINIM D CONNECTIONS SHALL BE INSTAL	LINES SKCEPT AS NOTED, BOLTS SHALL B SHALL BE FINISHED/PROTECTED A	40T DIPPED GALVANIZÉD IN ACCOF NEATHER	ONB			200. E 2 4		/NO = Unlines Noted Otherwstea Work litem × Wetded Wire Reinforcement	- WID							
*				•		4	м	d ⁱⁿ		Ŧ	STRU	ų ų	2		Ŷ	vî	و		9 <u>8</u>		IN I			П			an a	S T BE	LSTM			_
VARATTON RÄTHER THAN BRICK THAT JMTCHES AN INDIVIDUAL COLOR WITHUT THAT AVGG SUBMIT FEALURS FROM METERSTNIK I MACORDANNEL OF ANTI ACT FOCH OCHMINERSIVE STERMIT AN HOLIST FOLITUM THA ASCORDANNEL OF ANTI ACT FOCHMINERSIVE		MORTAR EVAL CONCORN TO ANY 4 C270 TYPE VICL ADMITTURING ANY NOT PERMITTED UNLESS NOTED DIVINUED ON ANY UNCLOUDE DACANGE A PORTILAND CENENT ASTIK CIER OFFICIAL DAVIE I A PORTILAND CENENT ASTIK CIER OFFICIAL DAVIE I A PORANTED LIVER ASTIK CIER OFFICIAL	MSE) - MATCH SIZE, TEXTURE / «ER APPROVAL PRIOR TO REP.	RES ARE NOT PERMITTED	VITTH BLA MI-48 (BRICK INDUSTRY ASSOCIATION) BPP/E BEPI AFFAMENT	REMOVING MORTAR, DUST ANI	A DE REMOVED FI DE CUMPLET DE REMOVED FROM REPLACI TY WALLS CR COLLAR JOINTS A TO BE DAMPENED PRIOR TO	OURSING PATTERN OF EKISTI D' INTO EXISTING BRICK UNLE	D MATCH EXISTING JOINTS D COLLAR JOINTS ED WORTAR IS "THUMBPRINT" KWORK AND REMOVE EXCESS	NOTHER FIGH DEED CAUTH TREAMS. IN TEST BAILCAWITH, AND TE OF ASSPITION (MAI) IN ACCORDANCE WITH IAM TECHNICAL INST TREAMS WITH, AND THE OF ASSOCIATION (MAI) IN ACCORDANCE WITH IAM TECHNICAL INST TREAMS AND THE OF ASSOCIATION (MAI) IN ACCORDANCE WITH IAM TECHNICAL INST TREAMS AND THE OF ASSOCIATION (MAI) IN ACCORDANCE WITH IAM TECHNICAL INST TREAMS AND THE OF ASSOCIATION (MAI) IN ACCORDANCE WITH IAM TECHNICAL INST TREAMS AND THE OF ASSOCIATION (MAI) IN ACCORDANCE WITH IAM TECHNICAL INST TREAMS AND THE OF ASSOCIATION (MAI) IN ACCORDANCE WITH IAM TECHNICAL INST TREAMS AND THE OF ASSOCIATION (MAI) IN ACCORDANCE WITH IAM TECHNICAL INST TREAMS AND THE OF ASSOCIATION (MAI) IN ACCORDANCE WITH IAM TECHNICAL INST TREAMS AND THE OF ASSOCIATION (MAI) IN ACCORDANCE WITH IAM TECHNICAL INST TREAMS AND THE OF ASSOCIATION (MAI) IN ACCORDANCE WITH IAM TECHNICAL INST TREAMS AND THE OF ASSOCIATION (MAI) IN ACCORDANCE WITH IAM TECHNICAL INST TREAMS AND THE OF ASSOCIATION (MAI) IN ACCORDANCE WITH IAM TECHNICAL INST TREAMS AND THE OF ASSOCIATION (MAI) IN ACCORDANCE WITH IAM TECHNICAL INST TREAMS AND THE OF ASSOCIATION (MAI) IN ACCORDANCE WITH IAM TECHNICAL INST TREAMS AND THE OF ASSOCIATION (MAI) IN ACCORDANCE WITH IAM TECHNICAL INST TREAMS AND THE OF ASSOCIATION (MAI) IN ACCORDANCE WITH IAM TECHNICAL INST TREAMS AND THE OF ASSOCIATION (MAI) IN ACCORDANCE WITH IAM TECHNICAL IAM TECHNI	NTS (15 CRACKED SPALLED L	Westerbult soft of 10 of Maximum orbitrol and an and the mark point worth BUT MOT BEST THAN AN INVERTIGN AND MOTE THAN 1-14 INDA. B. REEKOTE REATINGTING MARKEN AND MARKEN WITH MARKED-OFT DAIRS INCLUNING ALCHING TOWARD FROM REGISTER TO AND MARKE MARKENOV TANAHOLES MITH WITER ALCHING TOWARD FROM REGISTER TO AND MARKE MARKENOV TANAHOLES MITH WITER ALCHING TOWARD FROM REGISTER TO AND MARKENOV TANAHOLES MITH WITER	THAN 1/4 INCH AND FULLY CON OME THUMBPRINT HARD BEFC	EXISTINGADUACENT BRICKWC T BY BRUSHING MP CONDITION FON AT LEAST 7	RUCTION REQUIREMENTS IN ACI LEFER TO BRICK MASONRY RUCTION, TABLE 1"REQUIREMENTS	- 40	S AND SURFACES OF COLUMN	ORNERS, EXPANSION JOINTS /	XPOSED LINTELS, SILLS, PARAPETS,	AA. HILLINAW PAYOR 20 FT. A. RILLINA FT. CHANGER A. RILLINA FT. CHANGER A. RILLINA FT. CHANGER A. RILLINA FT. CHARTER A. RILLINA FT. CHARTER FT.	NS OF COLUMNS AND THICKN	CLAIM TO CONSERT CONSTRUCTION INCLUING DETAILING FAMILICATION, PLACEMENT OF REINFORMED, MAINLO, THOUNG DETAILING FAMILICATION, PLACEMENT OF REINFORMED, MAINLE, INCLUING FAMILING AND CLAIMS SHALL CONTREPANT DA FUNCTIONAL CONSTRUCT SYNCHING SHALL DATA MAIN LAND AND CLAIR FOR DETAILING SENSEREDED CONSERTS STRUCTURES IN CAN A AND AND MAIN CATOR FOR DETAILING SENSEREDED CONSERTS STRUCTURES IN CAN A AND AND MAIN CATOR FOR DETAILING SENSEREDED CONSERTS STRUCTURES IN CAN A AND AND MAIN CATOR FOR DETAILING SENSEREDED CONSERTS STRUCTURES IN CAN A AND AND AND AND CATOR FOR DETAILING SENSEREDED CONSERTS STRUCTURES IN CAN A AND AND AND AND AND AND AND AND AND	REQUIREMENTS FOR REINFORCED CONCRETE" (ACIA-18) ANALONG THE ONL LOCAT TO ALL DE AS FOLLOWING CONFILIENT REVENT AND ANALONG THE ONL EVENT OF AND SHALL DE AS FOLLOWS		AL CONTENT WATERCEMENT FRATIO INDWARE ENTRAINED		CONTRACTOR EXAMINED TO CONCRETE UN DECOMONINA TO CONTRACTOR EXAMINE TO CONTRACTOR ACTURE DE LA CONCRETE SPECIFICADI ALTA PORTA CONCRETE SPECIFICADI ALTA SPACE ACTURE CONCRETE SPECIFICADI ALTA ALTA CONCRETE SPECIFICADI AND DESCA DATA SPACE ACTURE DE CONCRETE SPECIFICADI ALTA ALTA SPECIFICADI A	MATERIMLE JEED IN CONCRETE MALE CONTORN TO THE FOLLOWING STANDARDS PONTLAND CERENT CONFORMIG TO AFFU CHEM MANUMUM OF ZAVE OF TOTOLOGICAL CONTORNATION AND AND AND AND AND AND AND AND AND AN	NS E 100 & 120 CONFORMING TO A OF TOTAL CEMENTITIOUS D 25'S IN COLD WEATHER AND	COST AND AGT & CLOT		COLORP OF TALK & LINLAT THE
N BRICK THAT MATCHES AN IN BRICK THAT MATCHES AN IN TESTING IN ACCORDANCE TO THE ABSOLUTION SHITLE ABS	NT AND INITIAL RATE OF ABS	ATV CTO TYT & CL ADV DO ADT THE CALCOL CH CH M C160 TYPE LOR TYPE II. (207 TYPE S	44 JUNLESS NOTED OTHERM 5 MORTAR SAND SAMPLE MORTARS FOR OWN	AIR ENTRAINMENT ADMIXTUI SHALL BE LIME BASED TYPE	RY ASSOCIATION)	NDING REMOVAL AREAS BY R	ENT TO REPLACEMENT OF THE CAVE	NITS BRICK INTO BONDING AND CC IT BRICK SHALL BE TOOTHE	OR REPLACEMENT UNITS TO TTELY FILLED BED. HEAD AND JOINTS ONCE NEWLY PLACE RROUNDING EXISTING BRICH	JOINT BY BRUSHING, C OF ABSORPTION (IRA) IN AC N IRA OF 30 GRAMISMIND0 S N IRA OF 30 GRAMISMIND0 S NOANCE WITH BIA TECH NOT	ALL DEPICIENT MORTAR JOI	LI TO A MAXIMUM DEPTH OF 40T MORE THAN 1-14 INCH MASONRY SURFACES WITHI LES ETC AND RIVSE MASO	R IN LAVERS NOT GREATER LY, ALLOW MORTAR TO BECK	ORIGINAL APPEARANCE OF I DRTAR FROM EDGE OF JOIN AINING A THOROUGHLY DAM	COMPLY WITH COLDANEATHER AND HOT WEATHER CONSTRUCTION 530.1/ASCERTWASBO2.FOR SUMMARY OF REQUIREMENTS, REFER TO ASSOCIATION (BIA) TECHNICAL NOTES 1, ON BRICK CONSTRUCTION.	V IN HOT AND COLD WEATHE	OM PLUAR IN VENTICAL LINE: GIGHT NOT TO EXCEED 20 FT.	ORE DM PLUMB FOR EXTERNAL CI NES	CR 20 FT, MAXIMUM, ORE MILEVEL OF GRADES FOR E	20 FT. IORE DV PLAN LIZERTON OF PLLA 20 FT.	RAE - SECTIONAL DIMENSIO ROSE-SECTIONAL DIMENSIO IDNS SHOWN ON DRAWINGS	N INCLUDING DETAILING FAI NG, PLACING, FINISHING AN BULDINGS" (ACI 301), ACI "M CAUCRETE STRUCTURES "ACI "M	CED CONCRETE (ACH319)	CONCRETE PROPERTIES	WATERCEMENT RATIO(AIR INTRANED)	345	CONCRETE VIE DICACH CAT TRENCTH OF CONCRETE SPI I SLUMP AN ENTRAINMENT LABORATORY TEST DATA	E MIXES SHALL CONFORM TO FORMING TO ASTM C150 AL GEMENTITIOUS MATERIAI	AND EXTERIOR APPLICATION LAST-FURNACE SLAG GRADE ITED TO A MAXIMUM OF 50% I TYPICAL APPLICATIONS AN	EXTENDER APPLICATIONS ARTERINAMED ADMICTURES CONFORMING TO ASTM COMPANY OF A DATA ADDITIONAL ADMICTURES SMALL CONFORM TO ARTER COM AND ASTM CONT	 ADGREGATES SHALL CONFORM TO AFTM C33 MAXIMUM AGGREGATE SIZE FOR CONCRETE 1 IN 	PROPOSITION AND DEBUG MIXER TO REPLY IN CONTROL RECOVER
VARIATION RATHER THA RANGE SUBMIT RESULTS FROM STRENGTH 24 HOUR CO	SATURATION COEFFICIE	PORTLAND CEMENT AST PORTLAND CEMENT AST HYDRATED LIME ASTM C	MONTAH SAND ASTM C1 GRADATION DF EXISTING PREPARE MOCKUPS OF:	WORK	H BIA M 1-88 (BRICK INDUST TH BERLADEMENT	CLEAN BRICKS SURROUP LOOSE PARTICLES	REMOVED DEBRIS, DUST REMOVED DEBRIS, DUST AREA. NO PARTICLES OR BRICK SURFACES ADJAC	INSTALLATION OF NEW U INSTALL REPLACEMENT I BRICK, ALL REPLACEMEN NOTED OTHERWISE	MAINTAIN JOINT WIDTH F LAY BRICK WITH COMPLE TOOL EXPOSED MORTAR TO MATCH JOINTS OF SU	MORTAR FROM EDGE OF TEST BRICK INITIAL RATE NOTES 78, BRICK WITH A PREHYDRATEO IN ACCOF PREHYDRATEO IN ACCOF	OINTING MASONRY RAKE OUT AND REPOINT	MORTHELICOLI, SOLT ETC LESS THAN 3A INCH OR 1 REMOVE MORTAR FROM ALL FINS, CURVED FROM TO DEARTHE DURT AND U	APPLY POINTING MORTA EACH LAYER THOROLIGH APPLYING NEXT LAYER	TOOL JOINTS TO MATCH AND REMOVE EXCESS MI CURE MORTAR BY MAINT HOURS	APLY WITH COLD-WEATHER MASCERTMS802 FOR SUM COCATION (BIA) TECHNICAL	FOR MASONRY CONSTRUCTION CONSTRUCTION TOURNAUCCE	WALLS AND ARRISES A 14 IN. IN 10 FT. A 8 3/6 IN. IN A STORY HE	A C 1/2 IN. IN 40 FT. OR M MAXIMUM VARIATION FRO OTHER CONSPICIOUS LI	A 1/4 IN IN ANY STORY A B 1/2 IN IN 40 FT. OR M MAXIMUM VARIATION FRO	AA 14 IN IN ANY BAY DR N A B 1/2 IN IN 40 FT DR W MAXIMUM VARIATION FRO WALLS AND PARTITIONS AA 1/2 IN IN ANY BAY OR	A BL 34 NU 40 FI ON A A MAXIMUM VARIATION IN OF WALLS FROM DIMENS A.A. MINUS (A N. A.B. PLUS (2 N.	ECONDRETE CONSTRUCTIO IFORCING, MIXING, HANDLI UCTURAL CONCRETE FOR UCTURAL CONCRETE FOR	UIREMENTS FOR REINFOR	8	PROPERTY PE CONTRACTOR	RUNDATIONS	ITACTOR EACH TYPE AND S 118 FOR EACH TYPE AND S LOE CONCRETE STRENGT IXTURES, POZZOLANS AND	ERIALS USED IN CONCRETI PORTLAND CEMENT CON INV ACH CLASS ON F CON	USED IN COLD WEATHER GROUND GRANULATED B C009, SLAGS SHALL BE LIM MATERIALS BY WEIGHT IN	EXTERION APPLICATIONS AIR-ENTRAINED ADMIXTU	AGGREGATES SHALL COM MAXIMUM AGGREGATE SI	THE REAL PROPERTY AND DESIGN MEDI-
ü		ei.		ω	TIW	é∢ a	ξ U	d	ພໍ່ພໍ່ອີ						ø				95		3	100	н	Ц				395 1		ź	4	
		80 PSF 30 PSF 84 PSF (ABOVE THE FIRST FLOOR LEVEL) 125 PSF (BELOW THE FIRST FLOOR LEVEL)		and DE	20		25 PSF 1.0	1.u 20 PSF	MENT, SUPERVISION AND	THERS AND/OR EXISTING	TED TO THE GREATEST POS RESPONSIBILITY TO FULLY UMITED TO, THE VERIFICAT	ARE MISSIERESENTED IN JOINN BUT WARRANT THE GHT TO THE ATTENTION OF	SHORING AND BRACING OF	ISE DICTATE PROCEDURAL UEMENT THE STRUCTURAL UEMENT THE STRUCTURAL	ERECTING THE BUILDING ABLISHING MEANS AND MET	THE EXISTING STRUCTURE MMEDIATELY NOTIFY THE S (INCLUDING, BUT NOT LIMI	EAS WITHOUT WAITTEN	TED BLIL DAVE CODE BDF	DOPTED BY LOCAL AUTHOR	TING AFTER THE WORK IS FERMINE ERECTION AFETY DURING CONSTRUCT AFETVDURING TEMPORA ROVIDE SHORING TEMPORA ROVIDE SHORING AND BRAI	STRUCTION DOCUMENTS STRUCTION DOCUMENTS DOPRES DOCUMENTS, COND DOPRES DOCUMENTS AL REQUIREMENTS OF THE TURAL ENGINEER PRIOR TC	VERFLICTION LOADS SUCH T SU ABOVE THE CONTRACTO CONSTRUCTION TO SUPPO RE IS ABLE TO SUPPORT TH	TENTS SHALL BE CONSIDER	D ARE NOT GENERALLY CUT	ANNE ACCORDING TO THE	AND PRESCRIBED BY THE REPAIR DETAILS AND SCOP	NS AS REQUIRED TO MEET 1 ACTOR TO LOCATE AND UIRED SUCH THAT DF WORK SHALL BE CONSIS	R WHERE APPLICABLE SHA ING BY THE GENERAL NERAL GONTRACTOR S THE IMPLEMENTATION OF 1	JOTES AN	VE. CUT. OR SAMED SHAPES ORK, PROVIDE UNITS WITH	MITS, SURFACE LEATURE S	COLORS DR COLOR VARIATI
ß	IN A NU								14TERIALS LABOR EQUIPM	RMATION PROVIDED BY OT	VEYED AND/OR DOCUMENT LL BE THE CONTRACTOR'S O. BUT NOT NECESSARILY I	C ANY CONDITIONS THAT IN THOMS THAT ARE NOT SHOUL ULL BE IMMEDIATELY BROUC	JCTION AND TEMPORARY S SOLE RESPONSIBILITY OF T	LERT ASSIST. DR OTHERW SSSARY TO PROPERLY IMPI AY BE REQUIRED TO ENSU!	ALELY RESPONSIBLE FOR MANNER AS WELL AS ESTA	HAS BEEN ASSUMED THAT THE CONTRACTOR SHALL IN DF STRUCTURAL DISTRESS	D WITH WORK IN SUCH ARE	PI V WITH CURRENT ADOUT	APLY WITH CUMMENT ADOP WE AND ORDINANCES AS AL OF PERMIT ISSUANCE.	SNED TO BE SELF-SUPPOR IS RESPONSIBILITY TO DET ENSURE STABILITY AND SA TO THE ADDITION OF SHEL HE CONTRACTOR SHALL PF	E USED WITH OTHER CONS E USED WITH OTHER CONS 26 AND FOOF OPENINGS D E GARDING THE STRUCTURU ATTENTION OF THE STRUCT	ONSIBLE FOR LIMITING CON DESIGN LIVE LIDADS NOTE ING AS REQUIRED DURING I TIME THAT THE STRUCTUR	THE STRUCTURAL DOCUM. THAT DO NOT HAVE A SPEC	ROPRIATE LOCATIONS AND BLE FOR COORDINATING AI	GTOR TO SUPLEMENT REPA MEMORYS ALL WORK WHEN PMENTS ALL WORK WHEN	S ETC FURNISHED IN THE S ETC FURNISHED IN THE S	PRAVINGS OR OTHER MEAU THE NOTE WILL REFLATION BY THE CONTR IND ARE LOCATED AS REOU AIR DETAILS AND SCOPE O	REQUIREMENTS ALLWORD COMMUNICATED IN WRITT VD COMMUNICATE THE GEN VF THE WORK CRITICAL TO	ENERAL AND TECHNICAL N	PECIALLY MOLDED GROUN ASONRY RESTORATION WC	DICKWORK W AND PHYSICAL PROPER	AT CHERTA RANGE OF
DDE VAL BUILDING CODE 2018 (18)	LOCAL CODE AMENDMENTS (CITY OF ALEXANDRIA, VIRGINIA) DEAD LOADS	FIRSTISECOND FLOOR AND FINISHES ROOFATIC FRAIMING EXTERIOR WALL (2-WOTHE) AND FINISHES EXTERIOR WALL (2-WOTHE)	MAALL	SOV	RESIDENTIAL MULTIFAMILY DWELLINGS PRIVATE RODIAS		Taylondung such (040)	PHELAT-ROOF SNOW LOAD	<u>SCOFE OF WORK</u> FROMENT OFFENDATIONALL MATERIALS (JAGDR, EQUIPARENT, SUPERVISION, AND FROMENT OFFENDATIONALLIANTS ANJ, SLOUDATIONATIONART, SUPERVISION, AND DEPENDENT OF DEPENDANTION REPAIRS ANJ, SLOUDATIONART, SUPERVISION, AND	MOTTONS AMINUS MAY REFLECT INPO	TIONS THAT HAVE BEEN SUR T BUT NOT VERIFIED I IT SHA UNATE THE WORK INCLUDIN EVICTIVIC CONDITIONER OF EACH	RECESSAN PLANDARD TARGE TO ANY COMPTONE TAR TAR BIALENEERENEE IN THEER DOCUMENTS OR ANY COMPTONES THAT ARE DATE SHARENETTER IN THETTRON COCUMENTS OR ANY COMPTONES THAT ARE DATE SHARENETTER IN THETTRON COCUMENTS OR ANY COMPTONES THAT ARE ARE DATE OF TREVIDEN OF THE FARTER FROM TO REFERENCE SHALE BY COMPLY TO THE ATTENTION OF THE	AND METHODS OF CONSTRI AG STRUCTURE(S) ARE THE 5	DESIGNATION OF A DESIGNATION OF A DESIGNATION OF A DESIGN	REMAIN COMPLETELY AND S TURE IN A SAFE AND TIMELY FORM THEN WORK	UNLESS OTHERWISE INDICATED. IT MAS BEEN ASSUMED THAT THE EXISTING STRUCTURE(S) ARE IN SECRETARIE CONTINGUE THE CONTRACTORS INCLUMED AND INTERTHE EXISTREES OF ANY MAD ALL ARCHE OF STRUCTUREN (DISTRESS INCLUDIES, SUT AUTO INTERTS)	MOTOR SHALL NOT PROCEE	RK PERFORMED SHALL FOW	ALL WORK FERFORMED SMALL COMPT WIN TO VANEN' FADI'NED BUILUNG CODE, FIRE CODES AND PRUCABLE STATE LAWS AND DRUNANCES AS ADD'ATED BY LICCAL AUTHORTIES HAVING JURISDICTION AT THE TIME OF PERMIT ISSUANCE	The Extraints are functioned to be accurate on the state and provide the more than a converter if its function to accurate the structure to be state structures to accurate the structures on the construction and the structures are accurate accurate and and accurate accur	икактистики, рассията с во представлятистики по представлятисти россцивстота, икактистики, рассиятист в силактистстики, клира на расси расси во представлять сооранится икактики и по представляти и соорактисто и клира на расси рассионалият соораниятия и представляти с и представляти и представлятия и соорание расси со не расси в расси и рассионали с расси и соорактистови, и расси расси расси расси на расси в расси и расси и расси и сооракти расси и расси расси расси расси на расси в расси в расси и расси и расси и расси расси и расси расси расси на расси в расси в расси расси на расси на расси расси	PERFORMANCE IT REMAIN. THE CONTRACTOR SMALL REFERENCISILE FOR LIMITING CONSTRUCTION LOADS SUCH THAT THE CONTRACTOR SMALL REFERENCISILE FOR LIMITING CONSTRUCTION LOADS SUCH THAT THERE LOADS TO NOT EXCERD THE DISERVIL UNCLUDER ADOUR LOADSHALTCON LEADS SUCH THAT THE TRACTOR TEAL REPORT FOR ADOUR CONSTRUCTIVE RADIE TO SUPPORT CONSTRUCTION LEADS LIVIT SUCH THE THAT THE STRUCTURE RADIE TO SUPPORT THE CONSTRUCTION LEADS LIVIT SUCH THE THAT THE STRUCTURE RADIE TO SUPPORT THE	DESIGN LIVE LOADS NOTED. SECTIONS AND DETAILS SAMON ON THE STRUCTURAL DOCUMENTS SHALL BE GONSIDERED TYPICLE POR SIMILIAN COMPILIONS THAT DO NOT HAVE A SPECIFIC SECTIONS MINICATED.	TYPICAL DETAILS APPLY AT ALL APPROPRIATE LOCATIONS AND ARE NOT DENEMLLY CUT ON PLANS, CONTRACTOR IS RESPONSIBLE FOR COORDIMATING ALL TYPICAL DETAIL	A HONS. Dec actioners the contra muc carconers of ecous associations of ecous	EPAIR REQUIREMENTS WHE ETAILS NOTES, REFERENCE RIGINAL DESIGN DOCUMENT REFORMANCE BASED REQUIT	CONVERTS INTERQUE SEPERATIONANCES DE TIFER MASA, AS EXEMPTION REIT THE DETEX NITY, ELEMENTE TO THE MORTOWAL, REQUIRE MATERIA DATA FILLO DEREVATION FILLO, VERTEZATION ANT THE CONTINUED TO LOAN FLAND DOMINU CANNONS EXEM NAME CONTINUE REDURED DATA THE CONTENT AND INFERENTIATION OF THE FERNIG ESTIVE, AND SCOPE CF WORK SMALL RE CONSTENT AND SCOPE TO CONTINUE REDURED DATA TO SCOPE CF WORK SMALL RE CONSTENT AND SCOPE TO CONTENT AND SCOPE TO AND SCOPE CF WORK SMALL RE CONSTENT AND SCOPE TO CONTENT AND SCOPE TO AND SCOPE CF WORK SMALL RE CONSTENT AND SCOPE TO CONTENT AND SCOPE TO AND SCOPE CF WORK SMALL RE CONSTENT AND SCOPE TO AND SCOPE TO AND SCOPE TO AND SCOPE CF WORK SMALL RE CONSTENT AND SCOPE TO AND S	WITH THE DESIGN INTENT - IEANS AND METHODS BASED E OUTLINED, PROPOSED, AN DWITAGTORT O ADDRESS AND ROCESS AND SEQUENCING C	CORRECTIVE WORK. FOR MCONSISTENCIES BETWEEN GENERAL AND TECHNICAL, MOTES AN	RECUTED TO COMPLETE M	PATRIAL PED-PETRIS COZORES ECCEMPANAMININ WILPIN UNING SAFANCE FIXI UNING SALE AND SHAPE TO MATCH-EXISTING BRICKAROK A. BRICK UNIN SHAALL BE TO FIXISTING BRICKAROK A. BRICK UNING SHALL BE TO FIXISTING BRICK	OR EXISTING BRICKWORK TH
BUILDING CODE INTERNATIONAL B	LOCAL COD	FIRST/SECO ROOF/ATTIC EXTERIOR W EXTERIOR W	FOOTING	MINIMUM LOADS ROOF	RESIDENTIAL	EVOI MOKE	8 2 . 31	nille	SCOPE OF WORK PROJECT CONSIS SERVICES TO PEP	EXISTING CONDITIONS	EXTEN COORD COORD	THESE	2 MEANS EXISTIN	REQUI	SHALL STRUC TO PER	3 UNLESS ARE IN ENGINE	DIRECT	GENERAL		2 THE EX COMPL PROCE THIS IN BRACIN	3. STRUCT NUCLUD WTH TY SLOPEG WORK C	THE CO THESE I SHALL F SHALL F SHALL F	SECTIO	PLANS	THE WO		0.00002	⇒≥müĉ 0	FOR IN	1 PROVIDE FACE BRIC WHERE REDUIRED	NATES ON A	ai



Date: 7/19/2024

Park Fairfax 3360 Gunston Road Alexandria, Virginia 22302

Re: Proposal

Dear, Mr. Steven Miller

For your review, I am submitting the following Proposal for foundation and waterproofing repairs at **Park Fairfax Building #919 Foundation Repairs**. The proposal is based on performing the work in accordance with the Scope of Work provided by Walker Consultants noted herein.

SCOPE OF WORK

Mobilize crew to site.

Excavate foundation wall.

Demo failed section of wall.

Furnish and install new reinforced concrete inside of foundation wall,

Furnish and install new waterproofing detail.

Reinstall foundation drain.

Restore work area.

Proposal Amount: <u>\$71,950.00</u>

Clarifications and Exclusions

- Schedule for completion of work is anticipated at 40 to 45 working days, exclusive of inclement weather.
- Contractor shall notify Miss Utility for marking of existing utilities prior to commencement of work. Location of all other utilities not marked by Miss Utility to be located by others. Relocation or removal of utilities or other sub-surface improvements is excluded.
- Costs for acquiring permits are NOT included in this proposal.

SITE AND GENERAL CONSTRUCTION

5621 Vine Street • Alexandria, VA 22310 • 703-978-8300 Class A #2701-033195 Mr. Steven Miller Date: 7/19/2024 Page Two

- Costs for shop drawings and engineering are NOT included in this proposal.
- Costs for third party inspections, testing, surveying, or soil borings are NOT included in proposal.
- Avon Corporation is a Virginia Class A contractor (2701-033195) State of Maryland (15449832) Maryland Home Improvement License (124039) District of Columbia (410517000107) State of Delaware (2000106911)
 - The contract may be terminated by either party and agreed to by both parties. Contractor shall be paid in full for work performed prior to termination.
- Changes in the scope of work must be agreed by both parties and signed by a written Change Order.
- Payment terms are net 30 days upon approved pay application with 5 percent retention.

Sincerely,

AVON CORPORATION

Michael T. Avon President



Proposal

ADDRESS

Youssef (Joe) S Matar ParkFairfax Condominiums 3360 Gunston Rd Alexandria, VA 22302 United States

ENVIROTECH CHEM. INC.

6300 Stevenson Ave Ste F VA +1 7033701617 joematar@envirotechchem.com

PROPOSAL # 3360/Foundations DATE 08/08/2024

DESCRIPTION	QTY	RATE	CHARGE
CONSTRUCTION Partial foundation repair based on plans from Walker Consultants, labeled Parkfairfax Condouminium Building 919 Foundation Repairs, 1668 Fitzgerald Lane, Alexandria, VA 22302. Project No. 22-001570.00 (Index - R-000, R-001, R- 500)	1	49,877.50	49,877.50
We will provide material and labor to execute and follow listed plans. Excavation, backfill, pavers, foundation waterproofing and drainage will be priced as an "all inclusive" quote. Items listed in the plans under R-500-2 Masonry unit repairs/replacement, R-500-3 Tuckpointing, R-500-4 Typical Concrete Foundation Wall Repair and R-500-8 Foundation Wall Infill Repair will be quoted as estimated cost for labor and materials. (It might carry additional cost due to unseen items.)			
 SOW: 1668 Fitzgerald Ln 1). Barricade rear exit and mask windows to prevent use of the door and protect glass during construction. 2). Remove the existing pavers and salvage for reinstallation (approximately 540sf). NOTE - there are currently some missing and damaged pavers near the rear entrance, approximately 12sf.* Manually excavate approximately 12lf at 4'W x 6'D on the rear outside corner of 1668 Fitzgerald Ln 3). Install protective system (shoring) after excavating with egress. 4). Assess masonry units along with foundation wall to report to Walker Consultants/Parkfairfax to determine a scope of work for permanent repairs based on the plans. 			
PROPERTY PROTECTORS. BUILDERS. CONSTRUCTION. MAINTEN PROTECTORS. BUILDERS. CONSTRUCTION. MAINTEN			PERTY

 DESCRIPTION 5). Trench from outside downspout drainage to the existing storm drain infrastructure. Install new downspout drainage connection with clean-out and directional fittings per plans. Install new non-perforated schedule 40 pipe and tie into the existing drain infrastructure per plans. 6). After masonry repairs, tuckpointing and foundation repairs are performed, we will install new foundation waterproofing per plans with drain detail. 7). Remove protective system to backfill and properly 	QTY	RATE CHARGE
compact to grade. 8). Install new crushed stone base for pavers. 9). Reinstall the existing pavers and replace approximately 12sf with new to match. 10). Remove all masking equipment, tools and project related debris away from the site.	I	
We are looking forward to working with you. T(DTAL	\$49,877.50

Accepted By

Accepted Date



Proposal

ADDRESS

Youssef (Joe) S Matar ParkFairfax Condominiums 3360 Gunston Rd Alexandria, VA 22302 United States

ENVIROTECH CHEM. INC.

6300 Stevenson Ave Ste F VA +1 7033701617 joematar@envirotechchem.com

PROPOSAL # 3360/Foundations DATE 08/08/2024

DESCRIPTION	QTY	RATE	CHARGE
CONSTRUCTION Partial foundation repair based on plans from Walker Consultants, labeled Parkfairfax Condouminium Building 919 Foundation Repairs, 1668 Fitzgerald Lane, Alexandria, VA 22302. Project No. 22-001570.00 (Index - R-000, R-001, R- 500)	1	49,877.50	49,877.50
We will provide material and labor to execute and follow listed plans. Excavation, backfill, pavers, foundation waterproofing and drainage will be priced as an "all inclusive" quote. Items listed in the plans under R-500-2 Masonry unit repairs/replacement, R-500-3 Tuckpointing, R-500-4 Typical Concrete Foundation Wall Repair and R-500-8 Foundation Wall Infill Repair will be quoted as estimated cost for labor and materials. (It might carry additional cost due to unseen items.)			
 SOW: 1668 Fitzgerald Ln 1). Barricade rear exit and mask windows to prevent use of the door and protect glass during construction. 2). Remove the existing pavers and salvage for reinstallation (approximately 540sf). NOTE - there are currently some missing and damaged pavers near the rear entrance, approximately 12sf.* Manually excavate approximately 12lf at 4'W x 6'D on the rear outside corner of 1668 Fitzgerald Ln 3). Install protective system (shoring) after excavating with egress. 4). Assess masonry units along with foundation wall to report to Walker Consultants/Parkfairfax to determine a scope of work for permanent repairs based on the plans. 			
PROPERTY PROTECTORS. BUILDERS. CONSTRUCTION. MAINTER PROTECTORS. BUILDERS. CONSTRUCTION. MAINTE			DPERTY

We are looking forward to working with you.	TOTAL	\$49,	877.50
 5). Trench from outside downspout drainage to the existin storm drain infrastructure. Install new downspout drainage connection with clean-out and directional fittings per plans Install new non-perforated schedule 40 pipe and tie into the existing drain infrastructure per plans. 6). After masonry repairs, tuckpointing and foundation repare performed, we will install new foundation waterproofin per plans with drain detail. 7). Remove protective system to backfill and properly compact to grade. 8). Install new crushed stone base for pavers. 9). Reinstall the existing pavers and replace approximatel 12sf with new to match. 10). Remove all masking equipment, tools and project related by a state of the site. 	airs g		
DESCRIPTION	QTY	RATE	CHARGE

Accepted By

Accepted Date



CS Proposal No. 2024-138

September 13, 2024

Mr. Francisco Foschi General Manager Parkfairfax Condominium 3360 Gunston Road Alexandria, VA 22302

RE: Parkfairfax Condominium - Building 919 Foundation Repair 1656-1670 Fitzgerald Lane, Building 919 Alexandria, VA 22303

Dear Mr. Foschi,

Per your request, Contracting Specialists (CS) is pleased to submit the following proposal to perform the scope of work as described below.

SCOPE:

- 1. Mobilize all manpower, tools & equipment to the jobsite.
- 2. Remove and salvage up to 45 SF of existing patio pavers.
- 3. Excavate up to 220 CF of soil and salvage for backfill following repairs.
- 4. Prepare up to 80 SF of foundation wall area and apply parge coat.
- 5. Apply up to 80 SF of waterproofing on foundation wall.
- 6. Demolish, dispose of up to 50 SF of existing CMU. Then we will install reinforcing steel dowel into the existing foundation, form and pour back wall with a 5,000 psi bag mix.
- 7. Install 1 EA new drain clean out and connect to existing drainage line through the patio and a paint pipe to match existing brick in color.

<u>Note:</u> All work is to be completed per the Terms and Conditions as listed below. Excavation and replacement of drainage line under the patio pavers to the drainage basin is excluded as requested during site visit.



CONTRACTING SPECIALISTS

PRICING:

CS proposes to perform the scope of work as listed above for the total price of:

Total Lump Sum Price

\$ 39,445.14

<u>Note:</u> Pricing is valid until October 31, 2024. Pricing assumes all work items will be performed concurrently under one (1) contract agreement, utilizing one (1) mobilization. Pricing is subject to change upon clarification of repair details.

SCHEDULE:

CS estimates that this scope of work will last fifteen (15) working days. Please contact Mr. Ville Vainio at (301) 513-5226 to schedule work.

PAYMENT TERMS:

Payment shall be made within thirty (30) days of the invoice or requisition date. Penalties and late charges shall be assessed at 1.5% of the outstanding balance per month. Following completion of CS's scope of work, retainage shall not be held beyond a period of sixty (60) calendar days.

TERMS & CONDITIONS:

Working Conditions

- Daily Work Hours 7:30am-4:00pm
- Standard, Day Work Shift Monday-Friday
- Open Shop Labor
- Premium time & Night Rates are not included in pricing

Work Item Clarifications

- **CS** excludes all work items not specified in quote above.
- Unobstructed access to work area.
- Proposal assumes adequate electric (110V & 220V, 30 amp, single phase), temporary toilet & water supply to be provided onsite by others.
- Any masonry repairs at stair towers or adjacent garage are excluded.
- Laydown area is required to be provided by others and cost for laydown area rental are excluded.
- Façade cleaning is excluded.
- Replacement of roof deck structure or vertical supports are excluded.
- Concrete slab repairs are excluded.
- Repairs to footing, stabilization and/or jacking are excluded.
- Repair and/or replacement of steel framing/members are excluded.
- Removal and/or replacement of insulation is excluded.
- Removal and/or relocation of surface mounted appurtenances such as conduit, MEP, lighting to be done by others.
- Reconstruction/repair of back up wall, flashings and/or panels are excluded.
- Interior repairs of any kind are excluded.



CONTRACTING SPECIALISTS

- D.C. LIC
- Third party testing is excluded.
- > Repair, painting and/or replacement of windows/ fenestrations are excluded.
- Parking area for construction vehicles to be provided.
- Relocation of site vehicles in work area must be performed by others and is excluded from pricing.
- Relocation and/or temporary storage of furniture at terrace or roof level are excluded and to be performed by others prior to mobilization.
- > Demolition and/or replacement of asphalt, slab on grade is excluded.
- Staging, storage & office area to be provided by others.
- > Engineering design/evaluation is not included.
- > Abatement work of any kind such as removal of sealants is not included.
- Landscaping repairs are not included.
- All work will be performed during regular work hours unless otherwise specified. Overtime/weekend work can be performed at an additional cost.
- CS will complete all work in a workman-like manner in accordance with industry standards.
- We exclude all work associated with hazardous/contaminated materials and conditions.
- > We exclude all costs associated with winter/inclement weather conditions.
- We exclude all bonds, permits, and special insurances, however, these can be provided for an additional cost.
- Proposal includes one mobilization and assumes clear un-impeded access to all work areas for the full duration of our work.
- CS will not be responsible for embedded utilities unless clearly marked on drawings or details provided prior to commencement of work.
- Proposal assumes a suitable and adequate location for dumpsters, storage trailers, staging area, and parking area for work vehicles will be provided on site.



By signing this proposal, the client hereby agrees that this is a binding contract based on the terms & conditions above.

CLIENT ACCEPTANCE	CS	
BY;	BY:	
TITLE:	TITLE:	
DATE:	DATE:	

We thank you for the opportunity to provide this proposal. Should you have any questions or require additional information, please do not hesitate to call me at (301)513-5226.

Respectfully,

Contracting Specialists

Ville VS

Ville Vainio Branch Manager

CC: CS Proposal File 2024-138